# भारतीय भेषजी परिषद्

(स्वास्थ्य एवं परिवार कल्याण मंत्रालय के अंतर्गत सांविधिक निकाय) भारत सरकार एन वी सी सी सैन्टर, तृतीय तल, प्लॉट नम्बर 2, कॉमन्यटी सैन्टर, मां आनन्दमयी मार्ग.

कॉमुन्युटी सैन्टर, मां आनन्दमयी मार्ग, ओखला, फेस-I, नई दिल्ली--110020 दूरमापः 011-61299900-03 ईमेल registrar@pci.nic.in



PHARMACY COUNCIL OF INDIA (Statutory body under Ministry of Health & Family Welfare) Government of India NBCC Centre, 3<sup>rd</sup> Floor, Plot No. 2, Community Centre, Maa Anandmai Marg, Okhla, Phase-I, New Delhi-110020 Telephone No. 011-61299900-03 E-mail: registrar@pci.nic.in

18 ACT 2024

#### **CIRCULAR**

Ref No.: 14-439/2022-PCI 4434

#### To

.12

- 1. All the Institutions approved by PCI-
  - u/s 12 of the Pharmacy Act, 1948
  - for conduct of course
- 2. Examining Authorities (Universities/Boards)
- 3. All the State Pharmacy Councils

Sub: 1. Implementation of Digi Locker – NAD in the Pharmacy Institutions -reg.

2. Step by Step User Guide for Using Multiple Channels to Create ABC ID for Students & Academic Institutions - reg.

\_\_\_\_\_

Ref.: Our Circular No. 14-439/2022-PCI/13372 dated 14.09.2022

Sir/Madam,

With reference to the subject cited above, please find enclosed herewith a mail dt. 04.10.2023 received from NAD/ABC Cell. They have forwarded the following step-by-step User Guide for Using Multiple Channels to Create ABC ID for Students & Academic Institutions which are self-explanatory.

- 1. Step-by-step User Guide for Using Multiple Channels to Create ABC ID for Academic Institutions (V1\_230922\_114808) Version 1.0 (20.03.2023).pdf
- 2. Step-by-step User Guide for Using Multiple Channels to Create ABC ID for Students (va 230922 114829) Version 1.0 (20.03.2023).pdf

The above step-by-step user guide is enclosed herewith along with the mail dt. 04.10.2023.

Further, all Institutions/Universities/Boards/State Pharmacy Councils are requested to kindly register as per above step-by-step User Guides.

Your kind support is solicited in the matter.

Yours faithfully

Anc mi-Frb (ANIL MITTAL) **Registrar-cum-Secretary** 

#### From: "NAD Support" <<u>support-nad@gov.in</u>> Sent: Wednesday, October 4, 2023 12:21:21 PM

**Subject:** Step by Step User Guide for Using Multiple Channels to Create ABC ID for Students & Academic Institutions

Dear Sir/Madam

r."

, e

As you all know that under NEP-2020, it is mandatory for all the Academic Institutions to register on NAD/ABC portal and for all the students also to create their ABC ID so that they can avail of this facility.

ABC provides a facility to open a unique/individual Academic Bank Credit Account in digital form with a unique ID. The major functions of ABC are registration of HEIs under the ABC scheme and opening, closure and validation of academic accounts of students, credit verification, credit accumulation, credit transfer/redemption of students, and also promotion of the ABC among the stakeholders.

In this context, I am directed to attach herewith step-by-step guides for (i) Academic Institutions (ii) Students so that Academic Institutions and students do not face any technical problems in the registration process.

With regards,

NAD/ABC Cell

# Step by Step User Guide

Using Multiple Channels to Create ABC ID

# for Academic Institutions

Date: 20 September 2023

Version 1.0

۲.

# **ABC ID Creation**

# Contents

Cont	tents
	Contents2
	Introduction3
	Benefits of ABC ID creation via Multiple Channels
	Academic Institution Mode4
	<ul> <li>Bulk ID creation via NAD Portal</li></ul>

12

#### Introduction

This comprehensive step-by-step guide is designed to establish a structured framework for the systematic generation of Academic Bank of Credits (ABC) IDs across diverse platforms.

This guide encompasses the entire process of generating ABC IDs for students through a range of channels, including academic institution portals, DigiLocker, UMANG, the Academic Bank of Credits portal, and the "UIDSE+" mode for bulk ID creation. Furthermore, it delineates the procedures for academic institutions to undertake bulk creation of student ABC IDs, leveraging the National Academic Depository (NAD) and dedicated APIs.

Academic Institutions are equipped with two distinct options for creating ABC IDs in bulk. They can opt for the National Academic Depository, a specialized portal dedicated to managing academic records, for bulk ID generation. Alternatively, they can leverage dedicated APIs designed for facilitating the creation of bulk ABC IDs.

#### Benefits of ABC ID creation

Creating ABC IDs offers numerous benefits, including:

- Unique Student ID: The issuance of ABC IDs assigns a distinct and permanent identifier to each student, commencing from Class I. This ensures seamless academic tracking throughout their educational journey.
- Academic Progress Monitoring: ABC IDs facilitate continuous and comprehensive monitoring of students' academic performance from the outset.
- Highlighting Areas for Growth: Educators have the ability to pinpoint subject-specific areas where students may benefit from additional support

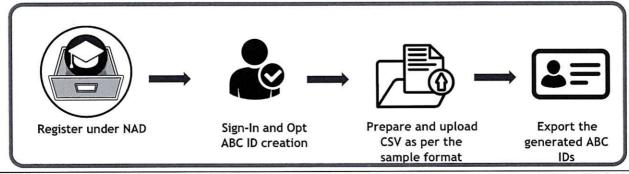
r 1

based on their academic data linked to ABC IDs, enabling targeted interventions for improvement.

- Streamlined Record Keeping: The ABC system provides a secure and organized repository for students' academic records, greatly diminishing the need for cumbersome paper-based documentation and simplifying administrative tasks.
- Enhanced Student Flexibility: The ABC empowers students with the freedom to multiple entry, multiple exit in their educational program, fostering a personalized learning journey.
- Long-Term Credit Storage: Student credits are securely preserved for a maximum of 7 years, ensuring that their academic achievements remain accessible and relevant throughout their career.
- Streamlined Credit Transfer: The system offers a single-window platform for the seamless transfer of credits, simplifying the process after the approval of both the sending and receiving academic institutions.
- Verified Institution Uploads: Only verified academic institutions are authorized to upload credits, maintaining the integrity of the system and ensuring the credits accumulation.

#### Academic Institution Mode

In the case of Academic Institutions, they can create ABC IDs in bulk from the National Academic Depository portal or from dedicated APIs. The creation of Bulk ABC IDs via NAD is discussed in detail here.



Page 4 of 10

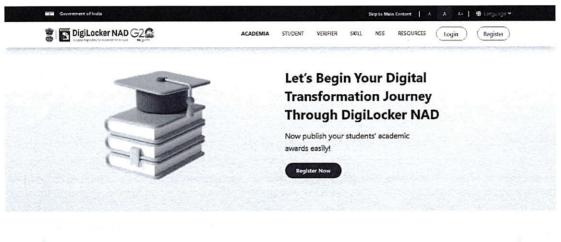
1 2

#### **ABC ID Creation**

#### Bulk ID creation via NAD Portal

Step 1: Account Creation

• Begin by accessing the National Academic Depository (NAD) portal at https://nad.digilocker.gov.in/.



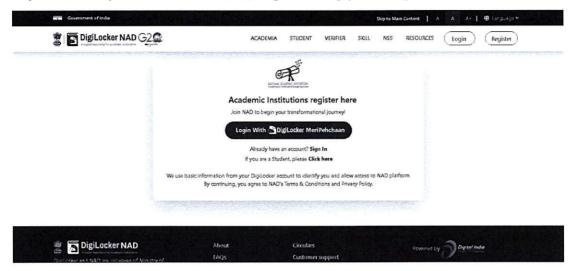
How to start publishing

• If you are a new user representing an academic institution, register your account.



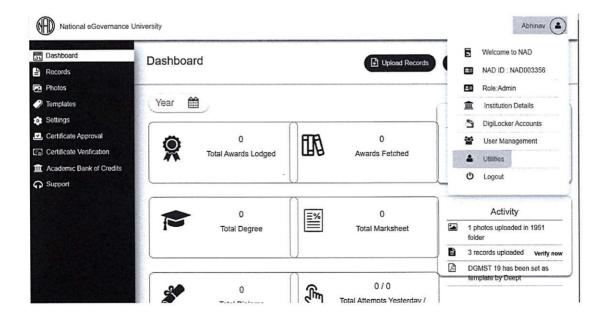
. .

• If you already have an account, log in using your DigiLocker-NAD credentials.



#### Step 2: Accessing Utilities

• Once logged in, navigate to the Account owner Name and select the "Utilities" option.

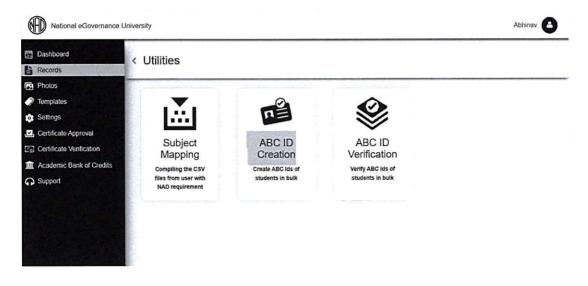


r a

### **ABC ID Creation**

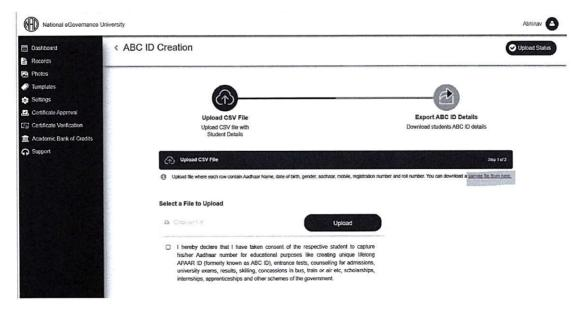
#### Step 3: ABC ID Creation

• Under "Utilities," choose the "ABC ID Creation" option.



Step 4: Sample File Download

• Download the provided sample file. This file will serve as a template for bulk ABC ID creation.



#### Step 5: Data Preparation

• Prepare the bulk ABC ID data file in CSV format using Microsoft Excel or any compatible software.

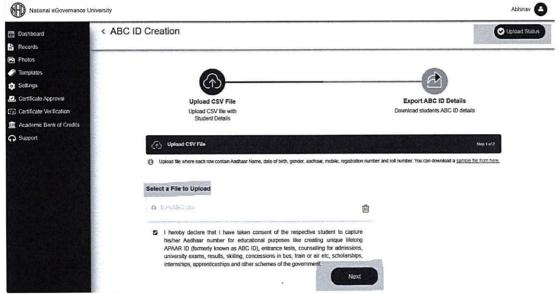
Calibr	•)(•	11 ~]A	A~ A~ Ξ	≡ (≡) ∛^ ∙	∽ ខ្¢ Wra	p Text		Gener	al		
Paste Copy ~ B ~ \$ Format Painter	ι Π → ⊞	• • •	<u>A</u> • ≡	= = =	王 团 Merg	ge & Center	*	昭 ~	%	9 :	- 86
Clipboard F3	Font		15		Alignment		۲ <u>،</u>		Numi	ber	
28 $\checkmark$ : $\times \checkmark f_x$	2000 000 000	14000210	2		1	1000 and 1000 and 100					in the second
A	В	с	D	E	F	G	н		1		1
AADHAAR NAME	DOB		AADHAAR	MOBILE	REGN_NO	RROLL					
Althinger Watering	61-63 1985	40	\$2 particular	antisotrial	100 AND 10 AND 2	1					
Shiverage Kannalditusi Sharti	410-444 2000	Nerrada	PROMOCINE AND	Sector (Sector)	and the real	2					
Regulares Voltanthi	67 - 21 - 20100	Percela	\$*403.430	a representation	1000/34573	3					
<b>Swaged Bharithia: Shiroya</b>	67 11 2000	<b>Main</b>	BALLY SCRUT	A PERFECTION	in any balan	4					
Shreyashkumar illendra Patel	87-12-2008	<b>Multe</b>	Pastaten	a nemectors?	Spath/Selfor	5					
RADIUS, RACINGSTRATIONS STRATE	10-07-2000	Main	parents Para	anersen a	BELOW, NUMBER	6					
tohan trippi Chatorandi	10-11-2000	Main	414.00871	and the second	CONSCIENCTION IN	7					
Danshan Mulacolidital Rater	40 7h 300	<b>Milate</b>	ATT SHORE	STAND	ink/seaso	8					
Ristilia disect	40-53-3000	Tennalle	Interference	second)	10057349.73	9					
Ronaldsonar Shadeniga	41-10-2005	New	\$10415512	annam?	unit/Leases	10					
Rugita Pandey	184-07-2003	<b>Nerrodie</b>	41,2 (6441	\$ \$381,299	reliever/search	11					
Pratile Sheldson Facigue	45-67-3061	<b>Adapte</b>	21.283.5HR	MESHADA	cash/'beautr	12					
CHARTER, SARESPECTER, MARTINE	100-000-30005	Female	SHOW TO BE	anonana)	1000/140300	13					
Mision Agarma Amili	10-10-2003	Parmaile	PLANSING	STORT NO	MR/SAUDA	14					
Het Miniskuppe Bharopy	13 10 3960	Male	STREAMS.	i wanaa	440,04290	15					
traditions that the	05-05-2003	Famale	personant	APR AND	any testing	16					
Kingt Kalenditting Parchal	40-05-3964	Female	passes a	anau reality	state ("Longitude	17					
Prigenoli Kelprolikumer Veliko	89 13 (1993)	Fernale	emercent	enous	1000/100257	18					
tooinge frotte	40-40-2002	<b>Delevate</b>	LACE PROF	65.743A	1444/1240052	19					
Read Report Streetow	014-018-2000c	francia	A DESCRIPTION OF	TRANSPORT	UNIT-TO-RESIDENT	13					

- Define the following headers in the file:
  - AADHAAR NAME: Candidate's name as per their Aadhaar card.
  - DOB: Candidate's date of birth in DD/MM/YYYY format as per their Aadhaar card.
  - GENDER: Candidate's gender (Use "M" or "Male" for male, "F" or "Female" for female, and "O" for other).
  - AADHAAR: Candidate's 12-digit Aadhaar number.
  - MOBILE: Candidate's 10-digit mobile number linked to their Aadhaar.
  - REGN\_NO: Candidate's registration/enrollment number provided by the institution.
  - RROLL: Candidate's roll number provided by the institution. Institutions can use either or both fields as per their structure.
  - Save the file in CSV format.

r 4

#### Step 6: Uploading Data

- Return to the portal, specifically to the "ABC ID Creation" page.
- Upload the CSV file you prepared. After uploading, click the "Next" button to submit the file. You can monitor the upload status on the right side of the screen.



Step 7: Monitoring Upload Status

- In the "Upload Status" section, you can view the real-time status of the uploaded file.
- Within a few hours, a response file will be generated, which includes the ABC ID of the candidates. It also has a remarks column explaining reasons if an ID was not created.

#### **ABC ID Creation**


Dashboard <	Upload Status				
Records					
B Photos					
Templates					
Settings	(n)				
Certificate Approval	Upload CSV	File	Ex	port ABC ID Details	
Certificate Verification	Upload CSV file Student Deta	e with	Downlo	ad students ABC ID details	
Academic Bank of Credits					
3 Support	Export CSV File			Stip 2 e	43
,) Support	Export CSV File	File Details	Status	step 2 e Action	a
5) Support		File Details bulkABC.csv Total Records: 574	Status Pending		4
Support	Uploaded On	bulkABC.csv	and the second se	Action	a 

Step 8: Reviewing the Response File

• The response file will be downloaded from the uploaded status, providing ABC IDs of the candidates and any associated remarks.

Cal	bri • 11 •	A^ A° ≡	≡ 🖃 🇞 -	캱 Wrag	o Text	Gener	31	~				
Paster S Format Painter	I <u>U</u> • ⊞ • ૐ •			and see a	ge & Center		1071 (3	÷38 →8	Conditional Formatting ~	Format as Table *		Inse
Clipboard F2	Fant	r <u>s</u>	A	lignment		F3	Number	F3		Styles	-	-
$\mathbf{v} = \mathbf{i} \times \mathbf{v} \cdot \mathbf{f}_{\mathbf{x}}$												
A	вс	D	E	F	G	н	1		J K	r L	1	м
AADHAAR NAME	DOB GENDE	RAADHAAR	MOBILE	REGN NO	RROLL AB	C ID	REMA	RKS				
Ablines Barns	40-40. 1986 M	COMPACINE D	a marriella	-	8	bit farme	ABC ID	created				
Mineral Renables Mult	D3-04-35881 Favorable	house in the	a second	waterbarran	1	152246776	ABC ID	already	exists			
Nagolnes Volkswith	at at askin hereads	Analis energy	a resident	unit/Gabing		10.5575410	ABC ID	already	exists			
Incapped Starffisher Distance	OA 13 JOHN Minin	and reaction	A PARTIE	MARCHARDS		one set	ABCID	created				
Diversed Boston Mercellos Pariet	05-15-dillite Main	Photo Seal	a manual a	Distribution			Data e	ntered de	oes not match	with the A	Aadhaar o	letails.
desiredy. Building the state of the	and the strength of the	204045755.00	and showing the	100/545.08		manne	ABC ID	already	exists			
tablace Visual Citratouronal	ph 15 Joint Minte	ALC: NAME: T	arrent of the	100070-0708	9	MARGENER	ABC ID	already	exists			
Earshan Multicoliting Family	CD 12-27011 Main	AND MARINE	4.01.00m			IOA/TRUN	ABCID	created				
distante differenti	65-13 JSRI Fernale	200-07-04-0	a warman	10007140171		HELDEDING	ABCIE	created				
Namableomer Bhadantee	OD-10-10205 Minis	NUMERING OF	a according	ARC'S MICH	-	BIRDINANG	3 ABC ID	created				
Progits Panders	GR-07-35852 Vertralle	40236445	-		#2	amount)	3 ABC ID	created				
B Poards Monthlaw Paragod	45-07-3900 Main	PLAN IN ST	a managed	10011-0001	3.6	Bergeland	ABC ID	created				
control panelsing and	en al-all-2002 framale	\$4570,70B4	a mintered	-	89	available a	ABC IE	created				
Motos Aperia dest	10-10-2001 Hensele	*1400310	S BORRERS	100704200	1.4	1			oes not match	with the A	Aadhaar	details.
inter Mitchikurture Mitchicale	13 10-3003 Mule	stronge	a works	100/1000	15	67857673		created				
trailment thereas	45-60 JMU Fermale	PERMANANT ST	S STORE	ARCORNE.	18	1001210210		created				
Binal Kalanshishai Panchal	10-10-2003 Nemale	in-street.	and the second s	INA/LAND	89				ld must be ex	actly 12 ch	naracters	in leng
Priganutti Kalpiolikumar Valifur	40-11-3062 Female	CONCLUSION OF	armonality	10010031	18	10127104		created				
O Secondaria Solicita	15-01-0852 Nervale	MORTHNE C	E manuelli	688/54552	104	19485-241112		created				
Senti Sanh Staron	43-65-2982 Permits	178010418	S mount	unicipation of	200	H-MANING MARK	ABC IE	created				

By following these steps, academic institutions can efficiently create ABC IDs for their students within the National Academic Depository (NAD) system.



# Step by Step User Guide

Using Multiple Channels to Create ABC ID

for Students

Date: 20 September 2023

Version 1.0

r -1

# ABC ID Creation

# Contents

Contents				
Contents				2
Introduct	tion			3
Benefits	of ABC ID creatio	n via Multiple	Channels	3
Students	Mode			4
∘ ID c	creation via DigiL	ocker Portal		5
∘ ID c	creation via UMAN	NG Portal		12
∘ ID c	creation via ABC I	Portal		18

. .

### ABC ID Creation

#### Introduction

This comprehensive step-by-step guide is designed to establish a structured framework for the systematic generation of Academic Bank of Credits (ABC) IDs across diverse platforms.

This guide encompasses the entire process of generating ABC IDs for students through a range of channels, including academic institution portals, DigiLocker, UMANG, the Academic Bank of Credits portal, and the "UIDSE+" mode for bulk ID creation.

Students are provided with multiple registration channels to establish an ABC ID. They have the flexibility to select from the available registration avenues, input their academic information into the designated form, and subsequently generate an ABC ID accompanied by a shareable PDF document.

#### Benefits of ABC ID creation

Creating ABC IDs offers numerous benefits, including:

- Unique Student ID: The issuance of ABC IDs assigns a distinct and permanent identifier to each student, commencing from Class I. This ensures seamless academic tracking throughout their educational journey.
- Academic Progress Monitoring: ABC IDs facilitate continuous and comprehensive monitoring of students' academic performance from the outset.
- Highlighting Areas for Growth: Educators have the ability to pinpoint subject-specific areas where students may benefit from additional support based on their academic data linked to ABC IDs, enabling targeted interventions for improvement.

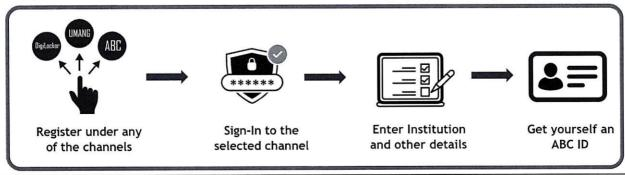
r t

#### ABC ID Creation

- Streamlined Record Keeping: The ABC system provides a secure and organized repository for students' academic records, greatly diminishing the need for cumbersome paper-based documentation and simplifying administrative tasks.
- Enhanced Student Flexibility: The ABC empowers students with the freedom to multiple entry, multiple exit in their educational program, fostering a personalized learning journey.
- Long-Term Credit Storage: Student credits are securely preserved for a maximum of 7 years, ensuring that their academic achievements remain accessible and relevant throughout their career.
- Streamlined Credit Transfer: The system offers a single-window platform for the seamless transfer of credits, simplifying the process after the approval of both the sending and receiving academic institutions.
- Verified Institution Uploads: Only verified academic institutions are authorized to upload credits, maintaining the integrity of the system and ensuring the credits accumulation.

#### **Students Mode**

The step-by-step procedure for students to create their ABC ID is meticulously outlined below, accompanied by screenshots for enhanced clarity. Before that, the following overview demonstrates the user-friendliness and simplicity of the entire process:



Page 4 of 23

· 2

#### **ABC ID Creation**

#### ID creation via DigiLocker Portal

- An ABC ID can be created in DigiLocker using various methods, including the web portal, mobile app, and the simplest method, QR code scanning
- Step 01: Visit the DigiLocker Portal at <u>https://www.digilocker.gov.in/</u>
- Click on the "Sign in" button on the top corner, if you are a new user → click on the "Sign up" button
- Step 02: Fill all the requisite information as asked and set six-digit login PIN for additional security → hit the submit button

Creating account is fast and easy	Verify Mobile OTP
Full Name*	DigiLocker has sent you an OTP to your mobile (xxxxxx2016)
ate of Birth*	Inter OTP Ø
Date Y Month Year Y	Please enter 6 digt CIP to complete verification
O Male O Female O Other	Submit
Mobile Number*	Wait for OTP 00:54, do not refresh or close!
Email ID	
Set 6 digit security PIN*	
Submit	
agree to the DigiLocker Terms of Service	

 Enter the OTP that is sent to the registered mobile and hit the "Submit" button again → a new account will be created, now Verify you account through aadhar for accessing Issued Documents

1.3

### ABC ID Creation

DigiLocker G2	<u>e</u>	A+	A	A-
分 Home	← Verify Yourself		1.15	11-14-
A Issued Documents				
Q Search Documents	Verify yourself for accessing Issued Documents			
Drive	Aadhaar			
DigiLocker Services	Ex+12345678012			
① About DigiLocker	I give my consent to DigiLocker to fetch my e-KYC details from UIDAI			
	Update		i.	

- Step 03: Signout and Sign in to the DigiLocker portal by entering the registered credentials
- Enter the registered mobile number, followed by security PIN → verify OTP will be prompted → enter the OTP and hit the "Submit" button

DigiLocker G2	DigiLocker G2
Sign In to your account!	Verify OTP
Mobile Aadhaar/Username	DigiLocker has sent you an OTP to your registered m obile (soccod9440)
9791949	Enter OTP 🥩
	Wait few minutes for the OTP, do not refresh or closel
Forgot security PIN?	Submit
Sign In	Did not get the OTP? Resend OTP
Do not have an account? Sign Up	Try using Aadhaar OTP instead!

 Step 04: Once logged in, under the home page ->click the "Join Now" button of the Academic Bank of Credits banner → ABC ID creation window will pop up

. .

## **ABC ID Creation**




- Step 05: Enter the requisite details and hit the "Get Document" button
- Name as per Aadhaar, Date of Birth and Gender would be prepopulated, you
  will have to enter the Admission Year, Identity Type, and Identity value and
  select your academic Institution from the drop-down window.

			Get your document by e	nteria Identity	Tune		
et your document by enterin	Admissio	on Year	our jour document by c	identity	1990		
	Type to search		Name (as per Aadhaar)	Type to search			
Name (as per Aadhaar) 2023			Roll Number	Roll Number			
Date of Binth	2022		Date of Birth	Registration Number	Registration Number Enroiment Number New Admission None		
Gender	2021		Gender	Enrolment Number			
	2020		Admission Year	New Admission			
Admission Year*	2019			None			
Identity Type			Identity Type "	Cancel	ок		
	Cancel	OK	Identity Value	Enter Identity Value		REPORT N	
Identity Value	Enter loentity value			Ex. 1117200			
	Ex HOTOKA		Institution Name	Select Institution Name •			

• Under "Identify Type", you have to select "Roll Number", "Registration Number", Enrolment Number or New Admission and enter its value

i s

## **ABC ID Creation**



- Step 06: Scroll and select your Institution Name and hit "Ok", once you are satisfied with the entered information → Check the consent statement and click the "Get Document" button.
- A confirmation message stating that "Your request has been submitted" will be prompted next.

Home	← APAAR (ABC) ID	Card	
Issued Documents			
Search Documents	Get your document by en	tering the required details	Academic Bank of Credits has been established on the lines of the National
Drive	Name (as per Aadhaar)	Lakshmi Sanjeevi	Academic Depository (NAD), in the sense NAD is the backbone of ABC, where the students' academic data are held and
DigiLocker Services	Date of Birth	17-09-1987	academic awards are stored (i.e. storehouse of academic awards). Despite
About DigiLocker	Gender	Female	the fact that ABC enables students to register or commence credit transfer, the final outcomes of credit redemption and
	Admission Year*	2021 -	issuance of certificates, as well as the compilation of award records, are administered by academic institutions via
	Identity Type *	Roll Number -	the NAD Platform. Hence being the owne of academic awards, Academic Institution must mandatorily register themselves
	Identity Value *	636008	under ABC via NAD
		Ex 1627000	and the second sec
	Institution Name *	A PJ Abdul Kalam Technologi 👻	
		nt to DigiLocker to share my details with the Issuers for the	
	purpose of fetching	my documents.	

r <sup>1</sup>.

• You will be redirected to the "Issued Documents" section immediately, where your ABC ID gets shown to you as under:

80	DigiLocker G2				A+	٨	٠	4
G	Home		2 issued Documents			Reak		85
8	Issued Documents	Chatter a	Enued Cocuments' are at par with original doc	unarda as per IT A CT, 2000				
-	Charles and the second s		ABC ID Card	Academic Bara of Chicas			(4)	ţ
ઘ	Search Documents	1	2012/01/21	14 19 14 10 11 11 19 44 17			-	
¢	Drive	242	Aidbear Card	Alabase Unitaritéction Adhirds of Indu-				
e	Digilociter Services		and constraints of the second se	1.6 (1) (2) (2) (2) (2) (2) (2) (2) (2) (2) (2			8	:
Ф	About DigLocker			Q Get More issued Documents				

• Step 07: Hit the download 🔄 icon and a PDF of your ABC ID gets shown to you as under:



## **ABC ID Creation**

#### Step by Step Guide

ABC ID creation via QR Code scanning:



- ABC ID creation via QR Code scanning is a straightforward approach and the simplest one.
- Step 01: Scan the QR Code → you will be redirected to DigiLocker app → Once you're logged in, you'll find a form that already contains your Name, Date of Birth, and Gender prepopulated. Next, choose the Admission year, your Identity Type, enter your Identity value, and select your Academic Institution from the provided dropdown list.
- Step 2: To complete the process, simply click the "Get Document" button, and you'll witness your ABC ID being generated or fetched as shown in the second screenshot.

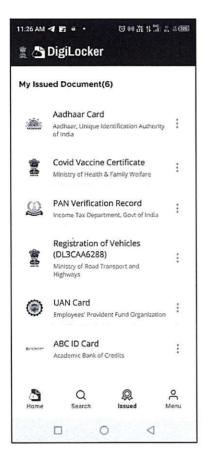
1:26 AM 🥊 🖬 🔹 🐨 🐨 🖓 路 🖬 🕅 🐺 🕹 🎟	11:26 AM 🥑 🖬 ・ 🛛 砂谷 11 第1 💥 単価的
← Academic Bank of Credits	🛔 📇 DigiLocker 🛛 😋
Name(from aadhaar) R Sridhar	Issued Documents
Date of Birth 07-01-1986	DigiLocker 'Issued Documents' are at par with original documents as per IT ACT, 2000
Gender Male	
	My Issued Document(6)
Admission Year * 2022	ABC ID Card
Identity Type *	rewing
Registration Number	Aadhaar Card
Identity Value * 6661234	of India
Example: 16270XX Select institution Name *	Covid Vaccine Certificate Ministry of Health & Family Welfare
A PJ Abdul Kalam Technological University	
I provide my consent to DigiLocker to share my details	PAN Verification Record Income Tax Department, Govt of India
with the Issuers for the purpose of fetching my documents.	Registration of Vehicles
Get Document	Home Search Issued Menu

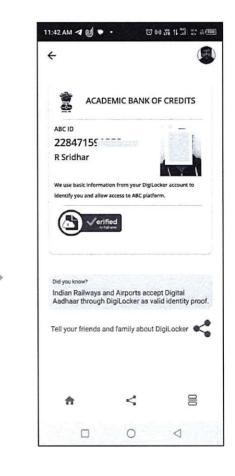
Page 10 of 23

r t

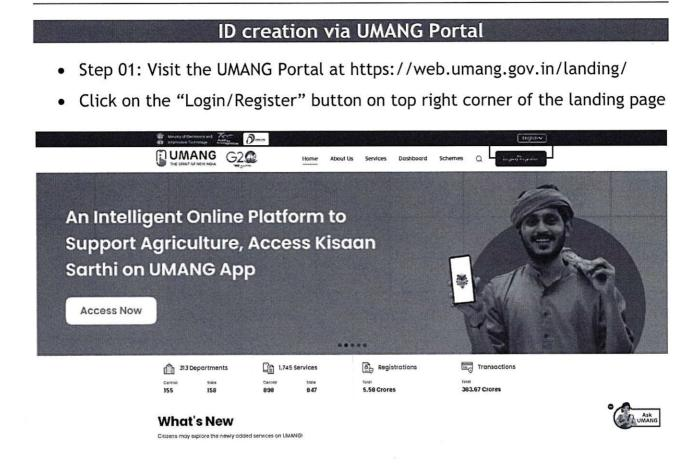
#### **ABC ID Creation**

• Step 3: After the ABC ID is successfully created or fetched, you can locate it under the "My Issued Documents" section. To view your ABC ID, simply click on the three dots located on the right side of the entry.





#### **ABC ID Creation**



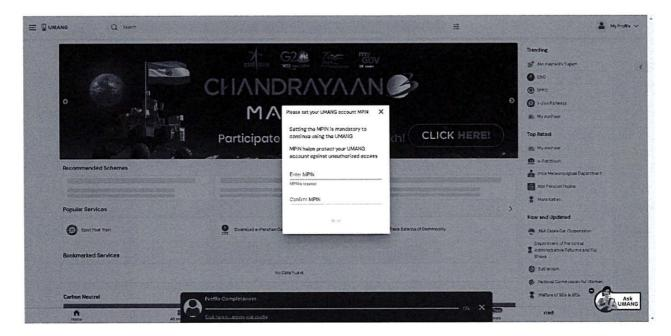
- UMANG offers two modes of login one directly via the Login page and secondly using Meri Pehchaan. Login via UMANG is a direct approach where you have to enter a mobile number and security PIN followed by an OTP verification and the Meri Pehchaan login is similar to ABC portal login which we have seen earlier (refer to ID creation via ABC portal)
- Here login via UMANG's default mode is been discussed. If you are an existing user enter your mobile number and MPIN or you can use the mobile number and OTP login
- Step 02: If you are a new user, click "Register here", you will be prompted to the following window.

r 1

## **ABC ID Creation**

	<u>.</u>	<u>i</u>
UMANG	UMANG	UMANG
One App For Availing Many Government Services	Let's start by verifying your 10 digit mobile number.	Let's start by varifying your 10 digit mobile number.
Login with MPIN C Login with GTP	We will send you an OTP on this number for verification	We will atend you an OTP on this number for verification
Enter Mobile Number	Enter Mobile Number	Enter Mobile Number
	9819671433	
This field a required	Enter CTP	Enter OTP
Enter MPIN		
	79.5 seconds	Get OTP
LOGN	I agree to the terms and constructs of the End-user logical agreement(EULA)	<ul> <li>Lagree to the terms and conditions of the End-user licenus agreement(EULA)</li> </ul>
Forgot MPIN??		Paginter.
New on Umang - Register here	Register	Already have an account? Login here
OR	Already have an account? Login here	
Login/Register with MeriPehchan		രംഭം
MeriPehchen - Hatiotal Single Sign-On- One sitizen login for	(le cd)	National & Constrained Diration
accessing multiple public services from various departments	This site is designed, hosted and maintained by , Ministry of Electronics and information Technology, Government of	This site is designed, hosted and maintained by , Ministry Electronics and information Technology, Government o India
	Indie tochingevin	india.govin
site is designed, hosted and maintained by , Ministry of		© Copyright NeGD 2021 Last reviewed and updatad on: Nay 12, 2021

- Enter your mobile number and hit the "Get OTP" link, an OTP will be sent to your registered mobile number. Enter the received OTP
- Step 03: Once you enter the received OTP, you will be directed to the following page, where it asks for setting of the security PIN




а,

- Following that it asks for setting up of the "Account Recovery options" such as alternative number, email address and security questions. You can click the "ask me later " button
- Step 04: Click on the login button, it will take you to the Sign in and Sign up page

📰 🖞 unang	Q 34453	2	٨
Equiption			
		DigiLocker	
		Eigliscrar is a secure cloud based pattorm for storage, sharing and varifications of occurrents and certificates	
		Serie Serie	

The dashboard page has a main banner to login to the ABC page



#### **ABC ID Creation**

lease	provide your consent to share the following	with UMANG:
	Not available	
	Not available	
	Not available	
~	Issued Documents	
ø	DigiLocker Drive	
8	Profile information	
	Name, Date of Birth, Gender	
8	Consent validity date	
	19-October-2023	Edit 🧷
2	Purpose	
	None	~

• Step 05: Provide consent and click the "Allow" button, and you will be taken to the Issued Document section of your DigiLocker account.

E UMANG Q Search		4	🛔 My Profile 🗸
Q acaj	×		
You can search documents from partners below and add to	your issued documents. Select a partner from the list below to continue.		
Academic Bani: of Credita			×
ACADEMY OF MARITIME EDUCATION AND TRAINING DEEMED TO BEU	NN BRSITY		2
Chettinad Academy of Research and Education, Kelambakkam			>
Christian Eminent Academy of Management, Professional Education 8	Research		>
ILM Academy Of Higher Learning Lucknow			>
Jrankhand State Board (Jhankhand Academic Council)			>
JSS Academy of Higher Education & Research, Myouru			>
KLE A cademy of Higher Education and Research			>
Manipal Academy Of Higher Education, Manipal			2
National Academic Depository (fAD)			>
National Law University and Judicial Academy, Assam			Ask.
10B Academy			OMANG

- Click the + Add button or type "ABC" or "Academic" word you will see Academic Bank of Credits dropdown option popping up, select that option.
- Window with List of Academic Bank of Credits gets shown, click on the "ABC ID Card"

🗮 🕼 UMANG	Q Steren	=	🛔 My Profile 🗸
List of documents for Ac	ademic Bank of Credits		
Plazse select a document from	n the list below and follow the instructions.		
ABC ID Card			\$


• A window shall pop up like that of the DigiLocker portal

E UMANG Q Starth		🛔 My Profile 🗸
		* 1 K.el
Search your document by entering the following datails		
Admission Year		
Example.		
Identity Type		~
Exemple:		
Identity Value		
Example: 1627000		
Institution Name		
Denpic		
I provida my consent to DigiLocker to share my Aadhaar Number, Name, Date of Birth and Photograph	from my Aadhaar e-KYC information with the lasuer for the purpose of fatching my certificate into DigiLocker.	
Get Document		
Gir Dochert		
		222 - 12 - 12 -

• Step 06: Enter the Admission Year, Identity Type (i.e, your Roll Number, Register Number, Enrollment Number or the Admission Number) and Identity value (selected Identity Types' value Eg: BE20230146) and select your academic Institution from the drop-down window and check the consent language (read thoroughly) and hit the "Get Document" button

	Q Search	10 10	🛔 My Prolitie 🗸
Addriktson Veer 2021 Dampic Idemity Type	entaring the following details	-	
abo ID Bumple centry Valse 666666 Gambai: 1927800 rashinuar 1927800		-	
JNU Dample.	Diglocker to share my Audheer Number, Neme, Date of Birth and Photograph from my Audheer e-KYC I	- information with the issuer for the purpose of fatching my certificate into DigLocker.	
Get Document			

• You will be redirected to the Issued Documents section, where you can see the generated ABC ID



- Step 07: Click on the "ABC ID Card", you will be redirected to the download window of the ABC card
- Step 08: Click the "Download ABC ID" button, and your ABC ID card gets downloaded, upon double-clicking, you can view the same.
- Your ABC ID card has been successfully created.

1 5

#### **ABC ID Creation**

#### ID creation via ABC Portal

 Step 1: Visit the dedicated portal of the ABC website at https://www.abc.gov.in/

inter Germannet of Indu		Ship to Mun Content   A. A. A.   🚇 Language 🛩	
CADEMIC BANK OF CREDI	rs G2	My Jament -	
Academic Bank of Credits		t Student	
Enabling students ( across Higher Education Ins Hots in Jamits) edge and else ad	titutions		
optin			
		s from Students is from prior learning experiences	
1.50 CF 159 The CF 150 The CF 150	370 Nite of a bahrs galand		
ER Bat Las reaction	19.5 Lass Ve du dente Report Hudde	o 12	
	View	Totel institutions Ontowated	

- Step 2: Click on the student dropdown option, and you shall be redirected to the Meri Pehchaan sign-in window.
- You shall be offered three modes of login option.
  - Mobile PIN OTP login
  - o Username PIN OTP Login
  - And Others Login Option

Pehchaan G2	Pehchaan G2	Benchaan G2
Sign In to your account via DigiLocker	Sign In to your account via DigiLocker	Sign In to your account via DigiLocker
Mobile Username Others	Mobile Username Others	Mobile Username Others
Mobile*	Username*	Select ID 🗸
PIN*	PIN"	Select ID Aadhaar PAN Driving License
Forgot security PIN?	Forgot security PIN?	PIN
PIN less authentication I consent to terms of use.	PIN less authentication     Iconsent to terms of use.	Forgot security PIN?
Sign In	Sign In	<ul> <li>PIN less authentication</li> <li>I consent to terms of use.</li> </ul>
New user? Sign up		Sign In
OR Continue with	CR	New user? 9 gn up
मिल्ला a-framaan इंजनधिवर्द्रशान	e-honcen	
Option 01	Option 02	Option 03

- Step 3: Select the option which suits you, before that if you are a new user, register afresh -→ click on the "Sign Up" button.
- A registration form window will be prompted in which your basic details need to be entered.

Pehchaan G2	Pehchaan G2	
Sign In to your account via DigiLocker	Sign up for DigiLocker Mcoile Number Phone number should be 10 digtnumber	
Mobile Username Others		
Mobile*	Generate OTP	
PIN*	Fuil Name*	
Forgot security PIN?	Date of Birth dd* mm* yyyy*	
<ul> <li>PIN less authentication</li> <li>I consent to terms of use.</li> </ul>	Select Gender*	
Sign In	Username*	
	PIN*	
New user? Sign up	Confirm FIN*	
CR-Contrue with	I consent to terms of use.	
ि - Promon जिन्द्रभिक	Verify	
	Sign in to an existing account	

- Enter your ten-digit mobile number  $\rightarrow$  click "Generate OTP" button  $\rightarrow$
- Once the OTP is entered, enter the rest of the details such as your full name, Date of Birth, Gender, Username, and Six-digit PIN → click the consent check box, before that, read the terms of use conditions thoroughly → click the "Verify" button → upon successful verification, you shall be prompted to enter your aadhaar followed by OTP verification

DigiLocker Discuss Hart-Answer Chart	Fehchaan G2
Thank You for Signing up for DigiLocker	Verify OTP
MeriPehchaan Service. You may use your credentials for accessing all MeriPehchaan Services.	AADHAAR has sent a OTP to your mobile ending in ***********************************
erify your account with Aadhaar	307534
658296742896	Resend CTP in 00:4
ig <sup>or</sup> and an end of further authentication of the ser.	Submit

• If the mobile number already exists, you will be prompted to login as under

Pehchaan G2	Pehchaan G2	
Sign up for DigiLocker	Sign In to your account via DigiLocker	
A Meripehchaan account is already exists with this mobile no. Click here to login.	9818671433 PIN less authentication	
<b>þ</b> 818671433	<ul> <li>I consent to terms of use.</li> <li>Sign In</li> </ul>	
Generate OTP	New use? Sgn up	
Full Name*		
Date of Birth dd* mm* yyyy"	Services and Anter Mathematic	
	·	

- Step 4: Enter your ten-digit number → you choose PIN-less authentication by clicking the "PIN-less authentication" or you enter the PIN that you have created at the time of registration
- In case you forgot the PIN  $\rightarrow$  Opt for the "Forget Security PIN" clickable link

iign In to your account via DigiLocker	Pehchaan G20
Mokile Usemame Others	Verify OTP
9818671433 PIN-	Diglicoker has sent you an OTP to your registered mobile (cocost 423) and email (tridistret***********************************
Forgot security PIN?	Enter OTP*
PIN less authentication	Recend CTP
Sign In	Sign In
New user? Sgn up	· · · · · · · · · · · · · · · · · · ·
The form	

- Step 5: Enter all the requisite login information → Upon pressing the "Sign In", an OTP shall be sent to your registered mobile number and email address.
- Once the OTP is entered, you shall be directed to the ABC Dashboard
- Step 6: For a new user, you shall be prompted with a window, asking Name of your existing Academic Institution, Admission Year, Identity Type (Roll Number, Registration Number, Admission Number etc) and Identity value (Identity Type value Eg: Roll No: 636008)

## **ABC ID Creation**

ment of India	
i am a student at	
Select University/College/Board/Skill Institution	-
(Select your institution name from the list)	
Admission Year: Select Admission Year	
Identity Type:	
Select Identity Type	-
identity Value;	
Einfer Roll Sumber Registration Number	
Submit	

- Select and enter all the requisite information, and hit the "Submit" button.
- Upon clicking the "Submit" button, a new ABC student ID account shall be generated as under:

ACADEMIC BANK OF CREDITS Ministry of Education, Government of India	
	ABC Student Account Created Begin your Transformation journey now !
	Your ABC ID is
	557-294-645-177
	We use b 228-471-591-220 identify
	Go to Dashboard

Click on the "Go to Dashboard" button → you shall be redirected to the ABC student Dashboard.

2~2

## **ABC ID Creation**



• Here is a sample representation of a student's credit accumulation from their academic institution against their ABC ID:

-	600	v Sharma ! nic Credit Points		AIPA 	ADEMIC BANK OF R (490) ED 1975 See 2004 Inav Sharma Color Identity For your Dated I devices to 600 pattern	2
				- Constraints	and the second s	Contraction of the
	ts Accumulation	Cours	5e	Session	Credit Points	Action
			se IELOR OF TECHNOLOGY	Session 2021-2025	Credit Points	Action
S.No. 1 howing 11	Academic Institution					~~~~~~~~~~~~~~~~~~~~~~~~~~~~~~~~~~~~~~